



## Mobile Hydraulic Pumps T6DRM, T6DRMY

Denison Vane Technology, fixed displacement

#### **Hydraulic Pumps**

Hydraulic Motors
Hydraulic Valves
Hydraulic Cylinders
Hydraulic Filtration
Hydraulic Accumalators



ENGINEERING YOUR SUCCESS.

## We are doing our parts to keep you moving!

DTA your 1 Stop Shop for Hydraulics, Pneumatics and Power Transmissions.

#### **DECLARATION OF CONFORMITY**

DTA Hydraulics is a tradename of Damen Technical Agencies BV, supplying hydraulic parts to various industries since 1990. As a Certified Distributor Hydraulics by Parker Hannifin and Authorized Denison Vane Pump Assembler, we guarantee the use of original parts and components. As such we provide you with vane pumps of the same level of quality and warranty conditions as the factory does.

We highly recommend to **use genuine Denison Hydraulics spare parts only** in order to ensure smooth operation and longer service life. Spare parts that we have on stock include pump cartridge kits, shaft and bearing assemblies, seal kits and non-wearing parts of both the T6 and T7 series vane pumps.



# ALL VANE PUMPS SUPPLIED OR REPAIRED BY DTA HYDRAULICS HAVE BEEN ASSEMBLED ACCORDING TO THE LATEST FACTORY SPECIFICATIONS WITH BRAND NEW AND GENUINE DENISON HYDRAULICS PARTS

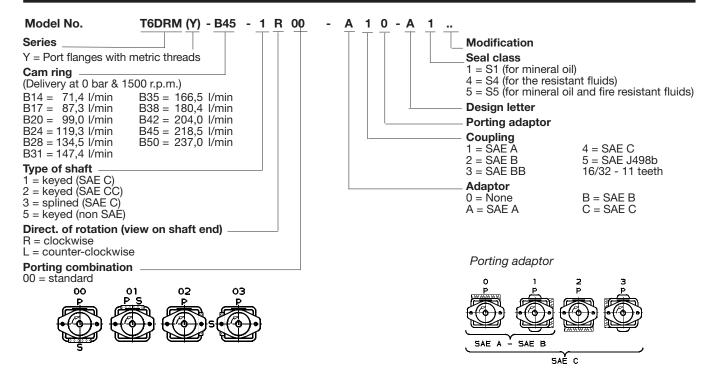
We are able to provide you a large variety of options of the original Parker Denison single, double, and triple vane pumps. We can build any customized vane pump from our stock of genuine parts. You can now easily configure that vane pump yourself with the Denison Hydraulics Vane Pump Configurator.

#### vanepump.eu/vanepumps

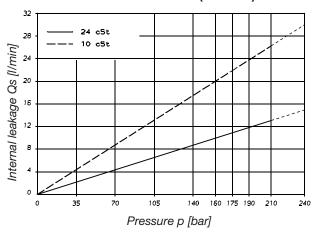
Use advanced search to filter results based on configurable options and select any of the 25,000 vane pumps that are listed in our online catalogue. Most of the models are available from stock and ready for shipment to any place in the world instantly. We can supply **Any part, Anytime, Anywhere!** 



### Series T6DRM, Denison Mobile Vane Pumps

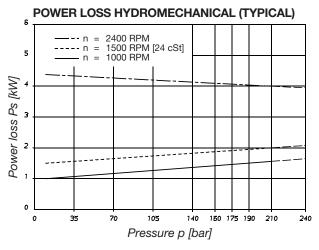


#### **INTERNAL LEAKAGE (TYPICAL)**

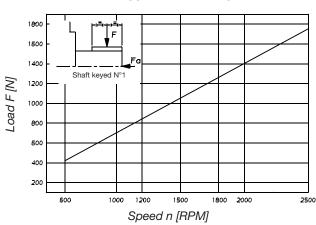


Do not operate the pump more than 5 seconds at any speed or viscosity if internal leakage is more than 50% of theoretical flow.

#### NOISE LEVEL (TYPICAL) - T6DRM - B38 Lp. Noise level [db(A)] 1m ISO 4412 Pe = 0,9 bar abs n = 1000 RPM =1500 RPM =32 cSt Lw = Lp + 8 db (A)65 50 50 175 240 10 210 Pressure p [bar]



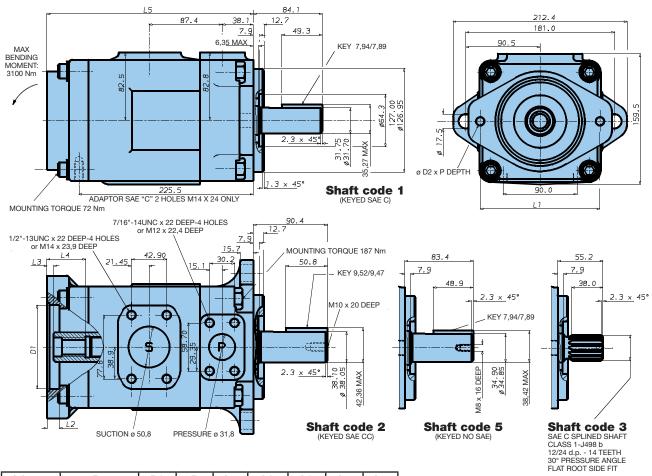
#### PERMISSIBLE RADIAL LOAD



Maximum permissible axial load Fa = 1200 N



#### **Dimensions & Operating characteristics**



Adaptor	D1	D2	Р	L1	L2	L3	L4	L5
SAE A	82,65/82,60	M10	24	106,4	11,0	8,0	32,0	237,0
SAE B	101,70/101,65	M12	28	146,0	16,0	8,0	46,0	251,0
SAE C	127,10/127,05	M16	-	181,0	16,0	8,0	56,0	261,0

	Weight	32,3	kg
--	--------	------	----

Adaptor	SAE A			SA	SAE C	
Coupling drive	SAE A	SAE 11 teeth	SAE B	SAE B	SAE BB	SAE C
Number of teeth	9	11	13	13	15	14
Pitch	16/32	16/32	16/32	16/32	16/32	12/24
Pressure angle	30°	30°	30°	30°	30°	30°
Major dia, (min)	15,875	19,05	22,225	22,225	25,400	31,750
Minor dia. (min)	12,700	16,017	19,134	19,134	22,268	27,589

Shaft torque limits [ml/rev x bar]					
Shaft	Vi x p max.	Vi x p max.			
1	43240	SAE A	11000		
2	66036	SAE B	20600		
3	61200	SAE BB	32670		
5	55600	SAE C	37390		
		SAE - 11 teeth	15850		

#### **OPERATING CHARACTERISTICS - TYPICAL [24 cSt]**

Carrian	Volumetric	Flow (	(l/min] & n = 150	0 RPM	Input power P [kW] & n = 1500 RPM			
Series	Displacement Vi	p = 0 bar	p = 140 bar	p = 240 bar	p = 7 bar	p = 140 bar	p = 240 bar	
B014	47,6 ml/rev	71,4	62,1	55,9	2,3	18,5	30,6	
B017	58,2 ml/rev	87,3	78,0	71,8	2,5	22,2	37,0	
B020	66,0 ml/rev	99,0	89,7	83,5	2,8	24,9	41,7	
B024	79,5 ml/rev	119,3	110,0	103,8	3,0	29,6	49,8	
B028	89,7 ml/rev	134,5	125,2	119,0	3,2	33,2	55,9	
B031	98,3 ml/rev	147,4	138,1	131,9	3,3	36,2	61,0	
B035	111,0 ml/rev	166,5	157,2	151,0	3,5	40,7	68,7	
B038	120,3 ml/rev	180,4	171,1	164,9	3,7	43,9	74,3	
B042 <sup>1)</sup>	136,0 ml/rev	204,0	194,7	188,5	4,0	49,4	83,7	
B045 <sup>1)</sup>	145,7 ml/rev	218,5	209,2	203,0	4,1	52,8	89,5	
B050 <sup>1)</sup>	158.0 ml/rev	237.0	227.7	224.0 <sup>2)</sup>	4.4	57.0	85.0 <sup>2)</sup>	

<sup>1)</sup> B42 - B45 - B50 = 2200 R.P.M. max.

 $^{2)}$  B50 = 210 bar max. int.

Port connection can be furnished with metric threads.





## **Damen Technical Agencies B.V.**Prins Willemstraat 10 - 4791 JR Klundert - The Netherlands

Prins Willemstraat 10 - 4791 JR Klundert - The Netherlands +31 - 168 - 407 144 info@vanepump.eu - vanepump.eu - dta.eu

